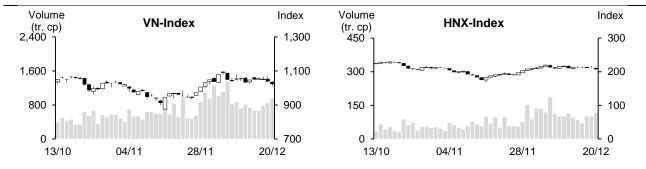


EQUITY NEWS 21/12/2022

20/12/2022	НС	HOSE		N30	HNX		
	Value	Change %	Value	Change %	Value	Change %	
Closing rate	1,023.13	-1.47%	1,029.79	-1.95%	207.53	-2.22%	
Total volume (mil. shares)	1,075.64	8.75%	310.12	12.31%	135.14	26.30%	
Matched volume (mil. shares)	954.25	11.93%	283.56	9.71%	117.99	15.99%	
20-session average (mil. shares)	855.46	11.55%	275.84	2.80%	103.57	13.92%	
Total value (bil dong)	17,470	8.87%	6,953	6.79%	1,760	12.91%	
Matched value (bil dong)	14,866	4.36%	6,158	1.89%	1,555	7.98%	
20-session average (bil dong)	13,670	8.75%	6,261	-1.63%	1,372	13.33%	
		Weight %		Weight %		Weight %	
Number of gainers	79	16%	4	13%	45	20%	
Number of droppers	362	74%	24	80%	146	65%	
Stand still codes	47	10%	2	7%	33	15%	



REMARKABLE POINTS ON THE MARKET

Following the dropping trend at the end of last session with red theme on many world stock markets, Vietnam stock market also dropped strongly today. The market leaned completely on droppers. At lowest point, VN-Index lost 28 points with strong drop in pillar groups like banking, real estate, securities, and steel. On midcap and penny codes, floor green also appeared widely. In the afternoon, VN-Index suddenly gained impressively by nearly 20 points from the bottom with the main push from VCB, SAB, and VNM. However, at the end, selling pressure returned once more. Remarkably, different from domestic investors' dumping trend, foreign investors saw another net buying today.

TECHNICAL POINT OF VIEW

In technical term, VN-Index saw the third drop in a row. The volume increased to above 10 and 20-session average, showing stronger selling pressure. Not just that, the index cut down to below MA20, and -DI showed sign of cutting up to +DI, showing that the short-term gain starting from mid-November tends to end and dropping pressure is getting stronger. Moreover, RSI dropped to below Midline and MACD cut down to below Signal, showing selling sign, so the index might see pressure to drop to sentimental support of 1,000 points. For HNX, HNX-Index saw similar situation. It also dropped and broke MA20, and the volume increased to above 10 and 20-session average, showing that the index is facing risk of returning to dropping trend, with close support around sentimental level of 200 points. In general, the market showed sign of turning to negative trend. Therefore, investors should consider selling and bringing the weight to a safe level to limit disadvantage risks from the market.

Recommending code: RAL, PAN (Take profit); VTP (Sell)

Observing code: DHG, BAF

(Details in page 2)

RECOMMENDING CODES AS PER TECHNICAL SIGNS

Codes of the day

No	Ticker	Recom- mend	Recommen -ded date	Current Price	Operation Price	Current profit/loss	Target Price	Expected profit	Cut loss price	Expected Loss	Note
1	RAL	Take profit	21/12/22	80.5	75.3	6.9%	99	31.5%	70.5	-6.4%	Weakening sign
2	PAN	Take profit	21/12/22	16.2	16	1.3%	18.9	18.1%	15.1	-5.6%	Weakening sign
3	VTP	Sell	21/12/22	28.5	29.7	-4.3%	33.7	13.3%	28.6	-3.8%	Broke support level

No	Ticker	Recom- mend	Recommen- ded date	Current Price	Resis- tance	Technical sign
1	DHG	Observe to buy	21/12/22	85.4	90-93	Positive collecting sign above MA lines with higher vol. again after a while of dropping -> might gain again
2	BAF	Observe to buy	21/12/22	18.05	19.5-20.5	Positive gaining candle with higher vol. again after a light correction -> might finish testing bottom, might consider buying at 17.5-17.6

List of recommended codes

No	Ticker	Recom- mend	Recommen -ded date	Current Price	04/11/22	Current profit/ loss	Target Price	Expected profit	Cut loss price	Expected Loss	Note
1	PLX	Buy	23/11/22	29.35	26.2	12%	34.5	31.7%	24.6	-6.1%	
2	РТВ	Buy	13/12/22	45	43.55	3.3%	53.7	23.3%	41.2	-5.4%	
3	SKG	Buy	16/12/22	14.6	14.85	-1.7%	16.5	11.1%	14.1	-5%	
4	СТІ	Buy	19/12/22	12.15	12.05	0.8%	15.2	26.1%	11.4	-5%	

Domestic news

Bank interest rate is high, the people's deposit increased strongly

Most recent date from SBV on deposit cash flow in domestic banking system showed that as of the end of October, total deposit from the people in the system reached over 5,660 trillion, 6.78% higher than the beginning of the year. Remarkably, comparing to the end of September, deposit balance in this group increased by nearly 21,600 billion, the highest in the last 4 months.

Remarkably, the growth of 6.78% in 10 months in people's deposit in banking system is also the highest in recent 3 years. Previously, the people's deposit in banking system only increased by 3.08% in 10 months 2021 and 5.95% in same period 2020.

Banks with strong interest rate growth to 9.5-11% in December are: ABBank up by 2.7%/year, Bac A Bank by 1.6%/year; DongA Bank by 1.55%, Sacombank by 1.5%/year. At the moment, listed interest rate in Bac A Bank is 9.8%, DongA Bank is 9.85%/year.

Budget collection is 1,690 trillion, nearly 20% higher than estimation

Recent report from Ministry of Finance as of December 15 showed that 2022 budget collection is 1,690 trillion, 19.8% higher than estimation, 78 trillion dong higher than year estimation reported to the Parliament.

On the other side, State budget expense is about 1,450 trillion – 81.2% estimation. So as of December 15, State budget surplus is about 240 trillion.

International customer visiting via plane is only 27% of that before the pandemic

According to Vietnam Aviation Department, in 2022, air transport market expects to reach 55 million turns (3.7 times higher than 2021 and 69.6% of that in 2019); 1.25 million tons cargo (95% of 2021 and similar to 2019).

In which, domestic transport is 43.2 million turns (3.5 times higher than 2021 and 15.6% higher than 2019), 152,000 tons cargo (similar to 2021 and 60% of that in 2019).

International transport is 11 million turns (22 times higher than 2021 and 27% of that in 2019); 1.1 million tons cargo (similar to 2021 and 10% higher than 2019).

In general, Vietnam aviation market, especially domestic market, has seen a strong growth in volume. However, international market still saw slow recovery.

Source: Vietstock, Cafef

Listing Company News

VPBank prepares to release nearly 8 million ESOP shares

Vietnam Prosperous Bank (VPBank: VPB) expects to unlock over 4.35 million ESOP shares of 2019 and over 3.5 million ESOP shares of 2020. Expected unlocking time is December 20 – 26, 2022.

These ESOP shares saw transfer limit of 3 years, 30% will be unlocked after 1 year, 35% after 2 years, and remaining 35% is unlocked after 3 years.

For VPBank, 9-month combined EBT is over 19.8 trillion, up by 70% YoY. VPBank non-distributed profit as of the end of Q3 is over 38,375 billion, 71% higher than the beginning of the year.

Kido will sell 22.5 million treasury shares to a multi-nation group

On December 20, Kido Group (HOSE: KDC) held irregular shareholder meeting with many problems on treasury shares, dividend payment, and the strategy of strengthening the association with a multi-nation company in 2023.

In 11 months, Kido net revenue is about 11,465 billion, reaching 82% target. In which, vegetable oil accounts 81% revenue, frozen food 16%, and others 3%.

At this irregular meeting, General Director Tran Le Nguyen also revealed to sell 22.5 million treasury shares to a multi-nation company and this group will have long-term cooperation with Kido. After selling 22.5 million treasury shares, Kido will also buy 10 million KDC shares. These shares equivalent to 3.57% outstanding shares.

The meeting also approved to pay 50% cash dividend. Accordingly, the company expects to spend over 1,336 billion dong on dividend payment.

Source: Vietstock

Impact

0.16%

0.11%

0.09% 0.06%

.

% 0.17%

MARKET STATISTICS

Statistics on matching trade

TOP 5 IMPACTING GAINERS

	HOS	E			HN	X
Tieleer	Closing	Change	Impact	Tieker	Closing	Change
Ticker	(VND)	%	%	Ticker	(VND)	%
VNM	78,700	2.21%	0.09%	KSF	71,100	2.16%
CTG	28,000	1.63%	0.05%	VIF	13,400	9.84%
HVN	14,900	4.93%	0.04%	VCS	59,400	2.95%
EIB	28,500	2.15%	0.02%	PTI	40,000	8.11%
DPM	44,500	2.77%	0.01%	HTP	32,500	5.18%

TOP 5 IMPACTING DROPPERS

	HOS	SE			HN	X	
Ticker	Closing	Change	Impact	Ticker	Closing	Change	Impact
- IICKEI	(VND)	(VND) %		- IICKEI	(VND)	%	%
HPG	19,000	-5.00%	-0.14%	NVB	17,700	-6.35%	-0.26%
TCB	27,700	-5.30%	-0.13%	HUT	14,600	-8.75%	-0.19%
VPB	17,300	-3.62%	-0.11%	CEO	20,800	-7.56%	-0.17%
GVR	14,300	-6.54%	-0.10%	IDC	34,500	-3.63%	-0.17%
VRE	25,750	-5.68%	-0.09%	THD	37,500	-2.60%	-0.14%

TOP 5 IN MATCHING VOLUME

	HOS	E			HN	X	
Ticker	Closing	Change	Volume	Ticker	Closing	Change	Volume
	(VND)	%	(share)	- Ickei	(VND)	%	(share)
HPG	19,000	-5.00%	45,566,363	SHS	9,500	-3.06%	36,728,851
VND	15,200	-1.94%	40,219,518	CEO	20,800	-7.56%	14,559,747
NVL	16,300	-6.86%	36,947,231	PVS	22,500	0.00%	8,166,998
HAG	8,330	-6.93%	32,077,049	HUT	14,600	-8.75%	4,547,756
SHB	10,550	-3.21%	31,000,466	IDC	34,500	-3.63%	4,486,406

TOP 5 IN MATCHING VALUE

	HOS	E			HN	X	
Ticker	Closing	Change	Value	Ticker	Closing	Change	Value
	(VND)	%	(bil. VND)	TICKEI	(VND)	%	(bil. VND)
HPG	19,000	-5.00%	879.4	SHS	9,500	-3.06%	343.5
STB	22,450	0.22%	629.3	CEO	20,800	-7.56%	307.8
NVL	16,300	-6.86%	613.2	PVS	22,500	0.00%	179.5
VND	15,200	-1.94%	606.4	IDC	34,500	-3.63%	156.6
SSI	19,800	-3.41%	536.8	HUT	14,600	-8.75%	67.9

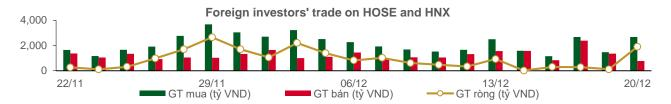
Statistics on agreement trades

TOP 5 IN AGREEMENT TRADES

	HOSE			HNX	
Ticker	Agreement vol.	Agreement value	Ticker	Agreement vol.	Agreement value
Tickei	(share)	(bil. VND)		(share)	(bil. VND)
VPD	26,600,000	784.70	NVB	4,314,650	84.28
LPB	29,519,481	398.50	OCH	5,190,000	41.52
TCB	8,957,000	267.35	HUT	1,860,000	26.78
KDH	6,226,930	162.21	HBS	5,000,000	24.50
MSN	1,104,000	97.59	IDC	530,000	19.06

Statistics on foreign investors' trade

Exchange	Buying vol. (mil. share)	Buying value (bil. VND)	Selling vol. (mil. share)	Selling value (bil. VND)	Net selling/ buying value (mil. share)	Net selling/ buying value (bil. VND)
HOSE	110.62	2,641.01	37.80	778.43	72.82	1,862.59
HNX	1.63	42.81	0.20	3.77	1.43	39.04
Total	112.25	2,683.82	38.00	782.20	74.25	1,901.63



TOP 5 BOUGHT-IN

	н	IOSE				HNX	
Tieker	Closing	Buying vol.	Buying value	Ticker	Closing	Buying vol.	Buying value
Ticker	(VND)	(share)	(bil. VND)	- IICKEI	(VND)	(share)	(bil. VND)
VPD	29,100	26,601,900	784.75	IDC	34,500	759,000	26.50
HPG	19,000	7,619,800	146.66	PVS	22,500	487,800	10.87
STB	22,450	6,158,700	135.23	CEO	20,800	70,300	1.50
SHB	10,550	8,803,000	93.06	SHS	9,500	113,850	1.08
CTG	28,000	3,095,600	84.81	HUT	14,600	62,500	0.94

TOP 5 SOLD-OUT

	Н	IOSE				HNX	
Ticker	Closing Selling vol.		Selling value	Ticker	Closing	Selling vol.	Selling value
-	(VND)	(share)	(bil. VND)	lickei	(VND)	(share)	(bil. VND)
SSI	19,800	3,142,500	62.67	VCS	59,400	32,900	1.97
VNM	78,700	726,900	56.88	SHS	9,500	114,800	1.06
NLG	30,700	1,830,500	53.40	CEO	20,800	9,900	0.21
VCB	79,000	566,500	45.22	PSW	8,100	23,100	0.19
E1VFVN30	17,590	2,517,600	44.05	MBS	13,400	10,500	0.14

TOP 5 NET BUYING

	F	IOSE				HNX	
Ticker	Closing	Net vol.	Net value	Ticker	Closing	Net vol.	Net value
	(VND)	(share)	(bil VND)	- Tickei	(VND)	(share)	(bil VND)
VPD	29,100	26,601,900	784.75	IDC	34,500	759,000	26.50
HPG	19,000	6,392,800	122.94	PVS	22,500	487,300	10.86
STB	22,450	5,499,200	120.79	CEO	20,800	60,400	1.29
SHB	10,550	8,628,700	91.20	HUT	14,600	62,500	0.94
DGC	61,800	1,294,400	78.99	TNG	14,300	33,800	0.51

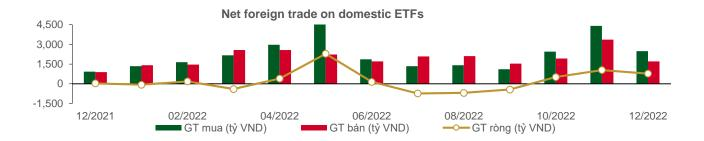
TOP 5 NET SELLING

	H	OSE				HNX	
Ticker	Closing	Net vol.	Net value	Ticker	Closing	Net vol.	Net value
	(VND)	(share)	(bil VND)	- Tickei	(VND)	(share)	(bil VND)
VRE	25,750	(619,500)	(16.32)	VCS	59,400	(32,296)	(1.94)
VHC	70,400	(132,700)	(8.13)	THD	37,500	(1,800)	(0.07)
FUEVFVND	22,760	(239,300)	(5.55)	MBS	13,400	(4,500)	(0.06)
BID	38,500	(140,800)	(5.41)	NTP	32,000	(1,400)	(0.04)
VIX	7,720	(500,600)	(3.99)	VGS	11,500	(3,400)	(0.04)

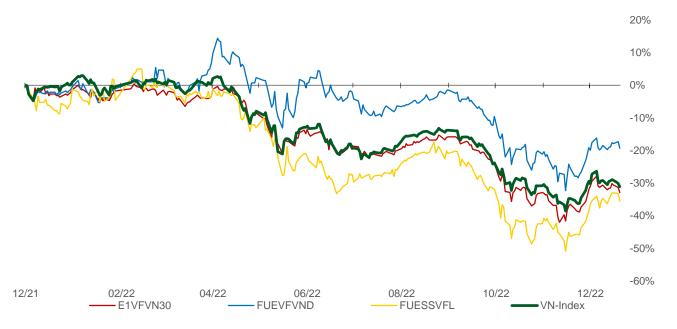
Statistics on domestic ETF share trade

PRICE										
Tielren	Closing	Change	Volume	Value						
Ticker	VND	(%)	(share)	(bil VND)						
E1VFVN30	17,590	-2.2%	3,257,800	57.25						
FUEMAV30	12,150	-2.0%	10,700	0.13						
FUESSV30	12,750	-2.1%	10,800	0.14						
FUESSV50	14,200	-4.1%	305,000	4.44						
FUESSVFL	14,680	-3.5%	86,800	1.28						
FUEVFVND	22,760	-2.4%	1,395,204	31.45						
FUEVN100	13,110	-2.5%	77,100	1.01						
FUEIP100	7,290	-2.8%	57,500	0.42						
FUEKIV30	6,710	-3.0%	57,300	0.38						
FUEDCMID	8,250	-2.9%	216,900	1.80						
FUEKIVFS	8,650	-1.8%	52,000	0.44						
Total			5.527.104	98.72						

FOREIGN TRADE									
Ticker	Buying	Selling	Net value						
rickei	(bil VND)	(bil VND)	(bil VND)						
E1VFVN30	42.75	44.05	(1.30)						
FUEMAV30	0.09	0.04	0.05						
FUESSV30	0.07	0.04	0.03						
FUESSV50	0.01	0.00	0.01						
FUESSVFL	1.08	1.14	(0.06)						
FUEVFVND	17.21	22.76	(5.55)						
FUEVN100	0.39	0.94	(0.55)						
FUEIP100	0.00	0.00	0.00						
FUEKIV30	0.19	0.20	(0.02)						
FUEDCMID	1.66	0.07	1.59						
FUEKIVFS	0.23	0.21	0.02						
Total	63.69	69.46	(5.77)						



Price range in some domestic ETFs



Statistics on guaranteed warrant trade

CAGRE2206 60 -14.3% 21.390 14 22.550 5 (55) 25.500 2.0 03017/2023 CAGRE2207 330 8.3% 33.220 101 22.550 139 (191) 25.500 4.0 1303/0203 CFPT2205 110 -15.4% 3.130 24 76.600 5 (106) 91.930 5.9 1301/12023 CFPT2208 80 -20.0% 10.74 176,600 170 (150) 88.000 10.0 31/03/2023 CFPT2208 320 8.6% 11.920 101 76,600 170 (150) 88.000 10.0 31/03/2023 CFPT2210 720 7.7% 10.250 254 76,600 425 (295) 90,000 10.0 31/03/2023 CFPT2211 300 0.0% 19.910 72 76,600 163 (217) 85.000 10.0 31/03/2023 CFPT2212 1,160 3.39% 16.140 168 76,600 1163 (217) 85.000 10.0 0.003/2023 CFPT2212 1,160 3.39% 16.140 168 76,600 1163 (217) 85.000 10.0 0.003/2023 CFPT2212 1,160 3.39% 16.40 0.003 10.0 0.003/2023 CFPT2212 1,160 3.39% 16.650 98 16,650 125 (285) 19.900 40 0.003/2023 CFPD2212 10 0.09% 83,900 7 19.000 0 (10) 27,830 4.0 0.003/2023 CFPD2212 10 0.09% 83,900 7 19.000 0 (10) 27,830 7.6 27/12/2022 CFPC2211 10 0.09% 83,900 7 19.000 0 (10) 27,830 7.6 27/12/2022 CFPC2211 10 0.09% 83,900 7 19,000 0 (10) 27,830 7.6 27/12/2022 CFPC2215 210 -19.25% 82,750 98 19,000 0 (10) 27,830 7.6 27/12/2022 CFPC2217 60 600.09% 10,450 0 10,000 126 (245) 19.000 3.0 10.0 28/03/2023 CFPC2217 60 600.09% 10,450 0 10,000 126 (245) 19.000 3.0 10.0 28/03/2023 CFPC2221 10 0.09% 45,080 14 19,000 0 (40) 24,000 2.0 26/12/2022 CFPC2221 40 -20.09% 45,080 14 19,000 9 (201) 28,890 5.0 1003/2023 CFPC2221 40 -20.09% 45,080 14 19,000 9 (201) 28,890 5.0 1003/2023 CFPC2221 40 -20.09% 45,080 14 19,000 9 (201) 28,890 5.0 1003/2023 CFPC2221 40 -20.09% 45,080 14 19,000 9 (201) 28,890 5.0 1003/2023 CFPC2221 450 -46.79% 67,670 71 19,000 158 (882) 22,220 4.0 07/03/2023 CFPC2224 450 -46.79% 67,670 71 19,000 158 (882) 22,220 4.0 07/03/2023 CFPC2224 450 -46.79% 67,670 71 19,000 158 (882) 22,220 4.0 07/03/2023 CFPC2224 450 -46.79% 67,670 71 19,000 158 (882) 22,250 0 2.0 07/03/2023 CFPC2224 450 -46.79% 67,670 71 19,000 158 (882) 22,580 2.0 0.00% 67,000 10.0 0.00% 67,000 10.0 0.00% 67,000 10.0 0.00% 67,000 10.0 0.00% 67,000 10.0 0.00% 67,000 10.0 0.00% 67,000 10.0 0.00% 67,000 10.0 0.00% 67,000 10.0 0.00% 67,000 1	Warrant code (*)	Closing rate (VND)	Change (%)	Matched volume	Day to maturity	Price (VND)	Theoretical buying rate (VND) (**)	Difference from closing rate (VND)	Operating price (VND)	Converting rate n:1	Matured date
CFPT2205	CACB2206	60	-14.3%	21,390	14	22,550	5	(55)	25,500	2.0	03/01/2023
CFPT2208 80 20.0% 10,740 14 76,800 24 (56) 85,000 4.0 0301/2023 CFPT2210 720 -7.7% 10,250 254 76,800 425 (295) 90,000 10.0 31/03/2023 CFPT2211 300 0.0% 19,910 72 76,800 163 (217) 85,000 10.0 020/32/23 CFPT2212 1,160 -3,3% 16,140 168 76,600 1.104 (56) 70,000 10.0 08/03/2023 CFPT2212 1,160 -3,3% 16,140 168 76,600 1.104 (56) 70,000 10.0 08/03/2023 CHD82206 30 0.0% 290 14 16,650 0 (30) 23,990 6.4 03/01/2023 CHD82206 30 0.0% 290 14 16,650 0 (30) 23,990 6.4 03/01/2023 CHD82206 100 -15,8% 10,020 80 16,650 11 (149) 23,100 4.0 10/03/2023 CHD82210 160 -15,8% 10,020 80 16,650 11 (149) 23,100 4.0 10/03/2023 CHD82214 10 0.0% 83,800 7 19,000 0 (10) 27,830 7.6 27/12/2022 CHP02214 10 0.0% 165,890 14 19,000 0 (10) 28,740 7.6 03/01/2023 CHP02215 210 -19,2% 82,750 98 19,000 40 (170) 22,000 10.0 28/03/2023 CHP02215 370 33,15% 11,540 6 19,000 125 (245) 19,000 3.0 26/12/2022 CHP02217 60 50,00% 104,870 6 19,000 9 (201) 26,890 2.0 28/12/2022 CHP02227 210 -22,2% 27,660 80 19,000 9 (201) 26,890 2.0 28/12/2022 CHP02223 740 -8.3% 444,870 101 19,000 47 (113) 25,000 4.0 31/03/2023 CHP02223 740 -8.3% 444,870 101 19,000 47 (113) 25,000 4.0 31/03/2023 CHP02223 740 -8.3% 444,870 70 11 19,000 83 362 22,200 4.0 31/03/2023 CHP02223 740 -8.3% 444,870 70 11 19,000 88 362 22,200 4.0 31/03/2023 CHP02223 740 -8.3% 444,870 70 71 19,000 88 362 22,200 4.0 31/03/2023 CHP02223 740 -8.3% 74,400 70 71 71,400 73 73 28/03/2023 CHP02223 740 -8.3% 74,400 70 71 71,400 73 73 28/03/2023 CHP02223 740 -8.3% 74,400 70 71 71,400 73 74,400 73 74,400 73 74,400 73 74	CACB2207	330	-8.3%	33,220	101	22,550	139	(191)	25,500	4.0	31/03/2023
CFPT2219	CFPT2205	110	-15.4%	3,130	24	76,600	5	(105)	91,930	5.9	13/01/2023
CFPT2210	CFPT2208	80	-20.0%	10,740	14	76,600	24	(56)	85,000	4.0	03/01/2023
CFPT2211 380	CFPT2209	320	-8.6%	11,920	101	76,600	170	(150)	88,000	10.0	31/03/2023
CFPT2212	CFPT2210	720	-7.7%	10,250	254	76,600	425	(295)	90,000	10.0	31/08/2023
CHDB2208 30 0.0% 290 14 16,650 0 (30) 23,990 6.4 0.2012023 CHDB2208 410 -8.9% 26,600 98 16,650 125 (285) 19,190 4.0 20032023 CHDB2210 160 -15.8% 10,020 80 16,650 111 (149) 23,100 4.0 20032023 CHPG2212 10 0.0% 10.88 3900 7 19,000 0 (10) 27,830 7.6 0.3012023 CHPG2214 10 0.0% 10.88 14 19,000 0 (10) 28,740 7.6 0.3012023 CHPG2215 210 -19,2% 82,750 98 19,000 40 (170) 23,000 10.0 226032023 CHPG2216 270 -31,5% 11,540 6 19,000 0 (60) 25,000 2.0 26122022 CHPG2217 60 500,0% 104,970 6 19,000 0 (60) 25,000 2.0 26122022 CHPG2219 210 -22.2% 27,660 80 19,000 9 (201) 26,890 5.0 10/03/2023 CHPG2221 40 -20.0% 44,970 101 19,000 47 (113) 25,000 4.0 31/03/2023 CHPG2223 40 -20.0% 44,970 101 19,000 47 (113) 25,000 4.0 31/03/2023 CHPG2223 740 -6.3% 1.440 72 19,000 188 (362) 22,220 4.0 0.103/2023 CHPG2225 1,400 -6.0% 68,900 168 19,000 1.08 (362) 22,220 4.0 0.103/2023 CKOH2209 190 -2.08% 78,210 98 25,800 15 (175) 36,340 7.3 26/03/2023 CKOH2210 10 0.0% 0 6 25,800 0 (10) 39,000 4.0 26/12/2022 CKOH2210 10 0.0% 57,190 14 25,800 0 (10) 40,000 2.0 0.301/2023 CKOH2210 10 0.0% 57,190 14 25,800 0 (10) 40,000 2.0 0.301/2023 CKOH2210 10 0.0% 57,190 14 25,800 0 (10) 40,000 2.0 0.301/2023 CKOH2210 10 0.0% 57,190 14 25,800 0 (10) 40,000 2.0 0.301/2023 CKOH2213 10 0.0% 57,190 14 25,800 0 (10) 40,000 2.0 0.301/2023 CKOH2213 10 0.0% 57,190 14 25,800 0 (10) 24,500 1.7 26/12/2022 CMB82209 10 0.0% 57,190 14 25,800 0 (10) 40,000 2.0 0.301/2023 CMB82211 20 0.0% 57,190 14 25,800 0 (10) 24,500 0 0.0 0.301/2023 CMB82211 20 0.0% 57,190 14 45,800 0	CFPT2211	380	0.0%	19,910	72	76,600	163	(217)	85,000	10.0	02/03/2023
CHDB2208	CFPT2212	1,160	-3.3%	16,140	168	76,600	1,104	(56)	70,000	10.0	06/06/2023
CHDB2210	CHDB2206	30	0.0%	290	14	16,650	0	(30)	23,990	6.4	03/01/2023
CHPG2212	CHDB2208	410	-8.9%	26,600	98	16,650	125	(285)	19,190	4.0	28/03/2023
CHPG2214 10 0 0.0% 105,890 14 19,000 0 (10) 28,740 7.6 03/01/2023 CHPG2215 210 -19.2% 82,750 98 19,000 40 (170) 23,000 10.0 280/02/2022 CHPG2216 370 -3.15% 11,540 6 19,000 125 (245) 19,000 3.0 26/02/2022 CHPG2217 60 500.0% 104,970 6 19,000 0 (60) 25,000 2.0 26/12/2022 CHPG2219 210 -22.2% 27,660 80 19,000 9 (201) 26,890 2.0 26/12/2022 CHPG2219 100 -22.5% 245,000 14 19,000 0 (40) 24,000 2.0 03/01/2023 CHPG2221 160 -5.9% 444,970 101 19,000 47 (113) 25,000 4.0 31/03/2023 CHPG2221 160 -5.9% 444,970 101 19,000 47 (113) 25,000 4.0 31/03/2023 CHPG2224 450 -16.7% 57,670 71 19,000 88 (362) 22,220 4.0 01/03/2023 CHPG2225 1,400 -6.0% 68,900 188 19,000 1,083 (317) 17,000 3.0 06/06/2023 CKDH2210 10 0.0% 78,210 98 25,800 15 (175) 36,340 7.3 28/03/2023 CKDH2210 10 0.0% 70 6 25,800 0 (10) 39,000 4.0 26/12/2022 CKDH2212 90 0.0% 10 80 25,800 1 (10) 39,000 4.0 26/12/2022 CKDH2213 10 0.0% 57,190 14 25,800 0 (10) 40,000 2.0 03/01/2023 CMB82207 50 50.0% 4,900 14 17,600 5 (45) 19,550 8.3 03/01/2023 CMB82208 10 0.0% 640 6 17,600 5 (45) 19,550 8.3 03/01/2023 CMB82208 10 0.0% 640 6 17,600 5 (45) 19,550 8.3 03/01/2023 CMB82210 120 -14.3% 282,580 101 17,600 23 (97) 25,500 10 2.0 03/01/2023 CMB82210 10 0.0% 57,90 14 17,600 0 (10) 24,500 2.0 03/01/2023 CMB82210 10 0.0% 57,90 14 17,600 0 (10) 24,500 2.0 03/01/2023 CMB82210 10 0.0% 58,000 101 17,600 72 (128) 27,000 4.0 31/03/2023 CMB82211 10 0.0% 57,50 168 17,600 735 (435) 17,000 3.0 66/02023 CMSN2206 10 0.0% 5,530 11 49,000 11 (10) 133,360 119,9 27/12/2022 CMSN2206 10 0.0% 5,530 11 49,000 111 (449) 17,780 10.0 01/03/2023 CMSN2206 10 0.0% 5,530 11 49,000 11 (10) 133,360 119,9 03/01/2023 CMSN2206 10 0.0% 5,530 14 94,000 0 (10) 133,360 119,9 03/01/2023 CMSN2206 10 0.0% 5,530 14 94,000 0 (10) 133,360 119,9 03/01/2023 CMSN2206 10 0.0% 5,530 14 94,000 0 (10) 133,360 119,9 03/01/2023 CMSN2206 10 0.0% 5,530 14 94,000 0 (10) 133,360 119,9 03/01/2023 CMSN2206 10 0.0% 5,530 14 94,000 0 (10) 133,360 119,9 03/01/2023 CMSN2206 10 0.0% 5,530 14 94,000 0 (10) 134,800 9.9 03/01/2023 CMSN2206 10 0.0% 5,530 14	CHDB2210	160	-15.8%	10,020	80	16,650	11	(149)	23,100	4.0	10/03/2023
CHPG2215	CHPG2212	10	0.0%	83,900	7	19,000	0	(10)	27,830	7.6	27/12/2022
CHPG2216 370 -31.5% 11.540 6 19.000 125 (245) 19.000 3.0 26/12/2022 CHPG2217 60 50.0% 104.970 6 19.000 9 (201) 26.890 5.0 10/03/2023 CHPG2229 40 -22.2% 27.660 80 19.000 9 (201) 26.890 5.0 10/03/2023 CHPG2221 160 -5.9% 45.050 14 19.000 0 (40) 24.000 2.0 03/01/2023 CHPG2221 160 -5.9% 444.970 101 19.000 47 (113) 25.000 4.0 31/03/2023 CHPG2221 160 -5.9% 444.970 101 19.000 47 (113) 25.000 2.0 02/03/2023 CHPG2223 740 -6.3% 1,440 72 19.000 188 (582) 22.500 2.0 02/03/2023 CHPG2224 450 -16.7% 57.670 71 19.000 88 (362) 22.200 4.0 01/03/2023 CHPG2224 160 -6.0% 68.900 188 19.000 1,083 (317) 17.000 3.0 66/06/2023 CKDH2209 190 -20.8% 78,210 98 25.800 15 (175) 36,340 7.3 28/03/2023 CKDH2210 10 0.0% 0 6 25,800 0 (10) 39,000 4.0 26/12/2022 CKDH2212 90 0.0% 10 80 25,800 1 (189) 42.000 8.0 10/03/2023 CKDH2213 10 0.0% 57,190 14 25,800 0 (10) 40,000 2.0 03/01/2023 CKDH2213 10 0.0% 57,190 14 25,800 0 (10) 40,000 2.0 03/01/2023 CMBB2209 10 0.0% 6,400 6 17,600 0 (10) 24,500 2.0 03/01/2023 CMBB2209 10 0.0% 6,400 6 17,600 0 (10) 24,500 2.0 03/10/2023 CMBB2209 10 0.0% 53,980 14 17,600 0 (10) 24,500 2.0 03/10/2023 CMBB2210 120 -14.3% 282,580 101 17,600 23 (97) 25,500 2.0 03/10/2023 CMBB2210 120 -14.3% 282,580 101 17,600 72 (128) 27,000 4.0 31/03/2023 CMBB2210 120 -14.3% 282,580 101 17,600 172 (128) 27,000 4.0 31/03/2023 CMBB2213 1,170 -5.7% 17,380 188 17,600 72 (128) 27,000 4.0 31/03/2023 CMSN2205 10 0.0% 5,530 14 94,000 0 (10) 132,360 19.9 03/10/2023 CMSN2205 10 0.0% 5,530 14 94,000 0 (10) 132,360 19.9 03/10/2023 CMSN2209 370 8.8% 117,100 89 40.00 141 (229) 111,410 19.9 28/03/2023 CMSN2212 500 0.0% 2,000 4,500 11 (189) 112,230 2.0 10/03/2023 CMSN2209 370 8.8% 117,100 89 40.00 141 (229) 111,410 19.9 28/03/2023 CMSN2209 370 8.8% 117,100 89 40.00 101 (10) 132,360 19.9 03/10/2023 CMSN2213 530 0.0% 0 79 0 79 40.00 111 (199) 112,230 2.0 10/03/2023 CMSN2213 530 0.0% 0 79 0 79 40.00 111 (199) 112,230 2.0 10/03/2023 CMSN2213 530 0.0% 0 79 0 79 40.00 111 (199) 112,230 2.0 10/03/2023 CMSN2213 530 0.0% 0 79 0 79 40.00 0 110 (10) 130,800 0 10.0 03/01	CHPG2214	10	0.0%	105,890	14	19,000	0	(10)	28,740	7.6	03/01/2023
CHPG2217 60 500.0% 104,970 6 19,000 9 (60) 25,000 2.0 26/12/2022 CHPG2219 210 -22.2% 27,660 80 19,000 9 (201) 26,890 5.0 10/03/2023 CHPG2220 40 -22.0% 45,050 14 19,000 0 (40) 24,000 2.0 30/01/2023 CHPG2221 160 -5.9% 444,970 101 19,000 47 (113) 25,000 4.0 31/03/2023 CHPG2221 740 -6.3% 1,440 72 19,000 158 (582) 22,500 2.0 02/03/2023 CHPG2223 740 -6.3% 1,440 72 19,000 158 (582) 22,500 4.0 01/03/2023 CHPG2224 450 -16.7% 57,670 71 19,000 88 (362) 22,220 4.0 10/03/2023 CHPG2225 1,400 -6.0% 68,900 188 19,000 1,083 (317) 17,000 3.0 06/06/2023 CKD4229 190 -20.8% 78,210 98 25,800 15 (175) 36,340 7.3 28/03/2023 CKD42210 10 0.0% 0 6 25,800 10 (10) 39,000 4.0 26/12/2022 CKD4212 90 0.0% 10 80 25,800 1 (39) 42,000 8.0 10/03/2023 CKD4213 10 0.0% 57,190 14 25,800 0 (10) 40,000 2.0 03/01/2023 CMB2207 50 -50.0% 6,400 6 17,600 0 (10) 40,000 2.0 03/01/2023 CMB2209 10 0.0% 6,400 6 17,600 0 (10) 22,500 1.7 26/12/2022 CMB2209 10 0.0% 36,400 6 17,600 0 (10) 22,500 1.7 26/12/2022 CMB2210 120 -14.3% 282,580 101 17,600 23 (97) 25,500 2.0 31/03/2023 CMB2210 120 -14.3% 282,580 101 17,600 73 (128) 27,000 4.0 31/03/2023 CMB2210 120 -14.3% 282,580 101 17,600 72 (128) 27,000 4.0 31/03/2023 CMB2213 1,170 -5.7% 17,360 168 17,600 72 (128) 27,000 4.0 31/03/2023 CMB2213 1,170 -5.7% 17,360 168 17,600 72 (128) 27,000 4.0 31/03/2023 CMSD2213 1,170 -5.7% 17,360 168 17,600 73 (128) 27,000 4.0 31/03/2023 CMSD2213 1,170 -5.7% 17,360 168 17,600 73 (128) 27,000 4.0 31/03/2023 CMSD2203 70 8.8% 11,710 98 94,000 111 (499) 11,230 20,0 10/03/2023 CMSD2203 70 8.8% 11,710 98 94,000 110 (199) 112,230 20,0 10/03/2023 CMSD2212 70 0.0% 4,360 20 94,000 0 (20) 128,060 9.9 90/10/2023 CMSD2212 70 0.0% 4,360 20 94,000 0 (20) 128,060 9.9 90/10/2023 CMSD2212 70 10 0.0% 5.550 4 94,000 0 (10) 132,360 19.9 27/12/2022 CMSD2213 10 0.0% 5.70 24 94,000 0 (10) 132,360 19.9 27/12/2022 CMSD2213 70 0.0% 4,380 20 94,000 0 (20) 88,060 5.0 90/10/2023 CMSD2213 70 0.0% 4,380 0 94,000 101 (199) 112,230 20.0 10/03/2023 CMSD2214 80 0.3,39% 4,380 188 94,000 101 (199) 112,230 20.0 10/03/2023 CMSD	CHPG2215	210	-19.2%	82,750	98	19,000	40	(170)	23,000	10.0	28/03/2023
CHPG2219 210 -22.2% 27,660 80 19,000 9 (201) 26,890 5.0 10/03/2023 CHPG2220 40 -20.9% 45,050 14 19,000 0 (40) 24,000 2.0 03/01/2023 CHPG2221 160 -5.9% 444,970 101 19,000 47 (113) 25,000 4.0 31/03/2023 CHPG2223 740 -6.3% 1,440 72 19,000 188 (582) 22,500 2.0 02/03/2023 CHPG2224 450 -16.7% 57,670 71 19,000 88 (362) 22,200 4.0 01/03/2023 CHPG2224 1,400 -6.0% 68,900 188 19,000 1.083 (317) 17,000 3.0 06/06/2023 CKDH2209 190 -20.8% 78,210 98 25,800 15 (175) 36,340 7.3 28/03/2023 CKDH2209 190 -20.8% 78,210 98 25,800 15 (175) 36,340 7.3 28/03/2023 CKDH2210 10 0.0% 10 80 25,800 1 10 (89) 42,000 8.0 10/03/2023 CKDH2210 10 0.0% 57,190 14 25,800 0 (10) 39,000 4.0 26/12/2022 CKDH2213 10 0.0% 57,190 14 25,800 0 (10) 40,000 2.0 03/01/2023 CKDH2213 10 0.0% 6,400 6 17,600 0 (10) 40,000 2.0 03/01/2023 CMBB2208 10 0.0% 6,400 6 17,600 0 (10) 22,500 1.7 26/12/2022 CMBB2208 10 0.0% 6,400 6 17,600 0 (10) 22,500 1.7 26/12/2022 CMBB2201 120 -14.3% 282,580 11 17,600 0 (10) 22,500 1.7 26/12/2022 CMBB2211 200 -9.1% 210,690 254 17,600 72 (128) 27,000 4.0 31/03/2023 CMBB2211 200 -9.1% 210,690 254 17,600 72 (128) 27,000 4.0 31/03/2023 CMBB2212 120 -14.3% 282,580 101 17,600 0 (10) 132,500 2.0 03/01/2023 CMBB2213 1,170 -5.7% 17,360 188 17,600 735 (455) 11,700 3.0 6006/2023 CMSN2205 10 0.0% 4,360 20 94,000 0 (10) 132,360 9.9 90/01/2023 CMSN2205 10 0.0% 4,360 20 94,000 0 (10) 113,150 19.9 27/12/2022 CMSN2207 20 0.0% 4,360 20 94,000 0 (10) 113,150 19.9 27/12/2022 CMSN2207 20 0.0% 4,360 20 94,000 12 (58) 116,000 8.0 13/01/2023 CMSN2207 20 0.0% 4,360 20 94,000 12 (58) 116,000 8.0 13/01/2023 CMSN2207 20 0.0% 4,360 20 94,000 12 (58) 116,000 8.0 13/01/2023 CMSN2207 20 0.0% 4,360 20 94,000 0 (20) 188,660 9.9 90/01/2023 CMSN2207 20 0.0% 4,360 20 94,000 12 (58) 116,000 8.0 13/01/2023 CMSN2207 20 0.0% 4,360 20 94,000 12 (58) 116,000 8.0 13/01/2023 CMSN2207 20 0.0% 4,360 20 94,000 0 (20) 88,060 5.0 09/01/2023 CMSN2207 20 0.0% 4,360 20 94,000 0 (20) 88,060 5.0 09/01/2023 CMSN2212 30 0.35% 160 80,000 10 10 11 11,150 19.9 28/01/2022 CMSN2213 50 0.0% 6 0.0% 6 0	CHPG2216	370	-31.5%	11,540	6	19,000	125	(245)	19,000	3.0	26/12/2022
CHPG2220	CHPG2217	60	500.0%	104,970	6	19,000	0	(60)	25,000	2.0	26/12/2022
CHPG2221 160 -5.9% 444,970 101 19,000 47 (113) 25,000 4.0 31/03/2023 CHPG2223 740 6.3% 1,440 72 19,000 158 (582 22,500 2.0 02/03/2023 CHPG2224 450 -16.7% 57,670 71 19,000 88 (362) 22,220 4.0 10/03/2023 CHPG2225 1,400 -6.0% 68,900 168 19,000 1,083 (317) 17,000 3.0 06/06/2023 CKDH2209 190 -20.8% 78,210 98 25,800 15 (175) 36,340 7.3 28/03/2023 CKDH2210 10 0.0% 0 6 6 25,800 0 (10) 39,000 4.0 26/12/2022 CKDH2212 90 0.0% 10 80 25,800 1 (89) 42,000 8.0 10/03/2023 CKDH2212 10 0.0% 57,190 14 25,800 0 (10) 40,000 2.0 30/01/2023 CKDH2213 10 0.0% 57,190 14 25,800 0 (10) 40,000 2.0 30/01/2023 CKDH2213 10 0.0% 6,400 6 17,600 0 (10) 22,500 1.7 26/12/2022 CMBB2208 10 0.0% 6,400 6 17,600 0 (10) 22,500 1.7 26/12/2022 CMBB2209 10 0.0% 397,980 14 17,600 0 (10) 22,500 1.7 26/12/2022 CMBB2210 120 -14.3% 282,580 101 17,600 0 (10) 24,500 2.0 30/01/2023 CMBB2211 200 -9.1% 210,680 254 17,600 72 (128) 27,000 4.0 31/03/2023 CMBB2213 1,170 -5.7% 17,360 168 17,600 72 (128) 27,000 4.0 31/03/2023 CMSN2205 10 0.0% 5,530 14 94,000 0 (10) 133,350 19.9 27/12/2022 CMSN2205 10 0.0% 5,530 14 94,000 0 (10) 133,350 19.9 27/12/2022 CMSN2209 370 8.8% 11,710 98 94,000 0 (10) 133,350 19.9 27/12/2022 CMSN2209 370 8.8% 11,710 98 94,000 10 (10) 132,360 19.9 30/01/2023 CMSN2205 10 0.0% 5,530 14 94,000 10 (10) 132,360 19.9 27/12/2022 CMSN2209 370 8.8% 11,710 98 94,000 10 (10) 132,360 19.9 30/01/2023 CMSN2205 10 0.0% 5,530 14 94,000 12 (58) 116,000 8.0 13/01/2023 CMSN2213 530 0.0% 0 72 94,000 12 (58) 116,000 8.0 13/01/2023 CMSN2214 800 3.9% 4,980 188 94,000 101 (199) 112,230 2.0 0 10/03/2023 CMSN2213 530 0.0% 0 72 94,000 211 (39) 111,410 19.9 28/03/2023 CMSN2213 530 0.0% 0 72 94,000 110 (199) 112,230 2.0 0 10/03/2023 CMSN2213 530 0.0% 0 72 94,000 110 (199) 112,230 2.0 0 10/03/2023 CMSN2213 530 0.0% 0 72 94,000 110 (199) 112,230 2.0 0 10/03/2023 CMSN2213 530 0.0% 0 72 94,000 3 12 (58) 116,000 8.0 13/01/2023 CMSN2213 530 0.0% 0 72 94,000 3 12 (58) 116,000 8.0 13/01/2023 CMSN2213 530 0.0% 0 72 94,000 3 18 882 59,000 2.0 10/03/2023 CMSN2213 510 0.0% 0 72 84,000 84,	CHPG2219	210	-22.2%	27,660	80	19,000	9	(201)	26,890	5.0	10/03/2023
CHPG2223 740 -6.3% 1,440 72 19,000 158 (582) 22,500 2.0 02/03/2023 CHPG2224 450 -16.7% 57,670 71 19,000 88 (362) 22,220 4.0 01/03/2023 CKDH2209 190 -20.8% 78,210 98 25,800 15 (175) 36,340 7.3 28/03/2023 CKDH2210 10 0.0% 0 6 25,800 1 (10) 39,000 4.0 26/12/2022 CKDH2213 10 0.0% 57,190 14 25,800 0 (10) 40,000 2.0 03/01/2023 CKDH2213 10 0.0% 57,190 14 25,800 0 (10) 40,000 2.0 03/01/2023 CMBB2208 10 0.0% 57,190 14 25,800 0 (10) 40,000 2.0 03/01/2023 CMBB2209 10 0.0% 397,980 14 17,600	CHPG2220	40	-20.0%	45,050	14	19,000	0	(40)	24,000	2.0	03/01/2023
CHPG2224 450 -16.7% 57.670 71 19,000 88 (362) 22,220 4.0 01/03/2023 CHPG2225 1,400 -6.0% 68,900 168 19,000 1,083 (317) 17,000 3.0 06/06/2023 CKDH2210 10 0.0% 78,210 98 25,800 15 (175) 36,340 7.3 28/03/2023 CKDH2210 10 0.0% 10 80 25,800 1 (10) 39,000 4.0 26/12/2022 CKDH2212 90 0.0% 10 80 25,800 1 (89) 42,000 8.0 10/03/2023 CKDH2213 10 0.0% 57,190 14 25,800 0 (10) 40,000 2.0 03/01/2023 CMB2207 50 -50.0% 4,900 14 17,600 5 (45) 19,550 8.3 03/01/2023 CMB82208 10 0.0% 6,400 6 17,600 0 (10) 22,500 1.7 26/12/2022 CMB82208 10 0.0% 397,980 14 17,600 0 (10) 24,500 1.7 26/12/2022 CMB82210 120 1-14.3% 282,580 101 17,600 23 (97) 25,500 2.0 31/03/2023 CMB82211 200 -9.1% 210,690 254 17,600 72 (128) 27,000 4.0 31/08/2023 CMB82213 1,170 -5.7% 17,360 168 17,600 735 (435) 17,780 10.0 01/03/2023 CMBS2213 1,170 -5.7% 17,360 168 17,600 735 (435) 17,000 3.0 06/06/2023 CMSN2205 10 0.0% 5,530 14 94,000 0 (10) 132,360 19.9 27/12/202 CMSN2207 20 0.0% 4,360 20 94,000 0 (10) 132,360 19.9 03/01/2023 CMSN2207 20 0.0% 4,360 20 94,000 0 (10) 132,360 19.9 03/01/2023 CMSN2207 20 0.0% 4,360 20 94,000 12 (58) 116,000 8.0 13/01/2023 CMSN2207 20 0.0% 4,360 20 94,000 12 (58) 116,000 8.0 13/01/2023 CMSN2213 530 0.0% 570 24 94,000 12 (58) 116,000 8.0 13/01/2023 CMSN2213 530 0.0% 570 24 94,000 12 (58) 116,000 8.0 13/01/2023 CMSN2213 530 0.0% 570 24 94,000 12 (58) 116,000 8.0 13/01/2023 CMSN2213 530 0.0% 570 24 94,000 12 (58) 116,000 8.0 13/01/2023 CMSN2213 530 0.0% 570 24 94,000 112 (58) 116,000 8.0 13/01/2023 CMSN2213 530 0.0% 570 24 94,000 112 (58) 116,000 8.0 13/01/2023 CMSN2213 530 0.0% 570 24 94,000 112 (58) 116,000 8.0 13/01/2023 CMSN2213 530 0.0% 570 24 94,000 112 (58) 116,000 8.0 13/01/2023 CMSN2213 530 0.0% 570 24 94,000 110 (19) 110,000 10.0 02/03/2023 CMSN2213 530 0.0% 570 24 94,000 116 (19) 110,000 10.0 02/03/2023 CMSN2213 530 0.0% 570 24 94,000 110 (19) 110,000 10.0 02/03/2023 CMSN2213 530 0.0% 570 24 94,000 116 (19) 110,000 10.0 02/03/2023 CMSN2213 530 0.0% 570 20 46,500 0 (10) 84,000 10.0 03/01/2023 CMSN2213 510 0.0% 570 50 50 50 50 50 50	CHPG2221	160	-5.9%	444,970	101	19,000	47	(113)	25,000	4.0	31/03/2023
CHPG2225 1,400 -6.0% 68,900 168 19,000 1,083 (317) 17,000 3.0 06/06/2023 CKDH2209 190 -20.8% 78,210 98 25,800 15 (175) 36,340 7.3 28/03/2023 CKDH2210 10 0.0% 0 6 25,800 1 (89) 42,000 8.0 10/03/2023 CKDH2213 10 0.0% 57,190 14 25,800 0 (10) 40,000 2.0 03/01/2023 CMBB2207 50 -50.0% 4,900 14 17,600 0 (10) 22,500 1.7 26/12/2022 CMBB2208 10 0.0% 6,400 6 17,600 0 (10) 22,500 1.7 26/12/2022 CMBB2210 120 -14.3% 282,580 101 17,600 0 (10) 24,500 2.0 03/01/2023 CMBB2211 200 -9.1% 210,690 24 17,600	CHPG2223	740	-6.3%	1,440	72	19,000	158	(582)	22,500	2.0	02/03/2023
CKDH2209 190 -20.8% 78,210 98 25,800 15 (175) 36,340 7.3 28/03/2023 CKDH2210 10 0.0% 0 6 25,800 0 (10) 39,000 4.0 26/12/2022 CKDH2213 10 0.0% 57,190 14 25,800 0 (10) 40,000 2.0 03/01/2023 CKDH2213 10 0.0% 57,190 14 25,800 0 (10) 40,000 2.0 03/01/2023 CMBB2207 50 -50.0% 4,900 14 17,600 5 (45) 19,550 8.3 03/01/2023 CMBB2209 10 0.0% 6,400 6 17,600 0 (10) 22,500 1.7 26/12/2022 CMBB2210 120 -14.3% 282,580 101 17,600 72 (128) 27,000 4.0 31/08/2023 CMBB2211 200 -9.1% 210,690 254 17,600	CHPG2224	450	-16.7%	57,670	71	19,000	88	(362)	22,220	4.0	01/03/2023
CKDH2210 10 0.0% 0 6 25,800 0 (10) 39,000 4.0 26/12/2022 CKDH2212 90 0.0% 10 80 25,800 1 (89) 42,000 8.0 10/03/2023 CKDH2213 10 0.0% 57,190 14 25,800 0 (10) 40,000 2.0 30/01/2023 CMBB2207 50 -50.0% 4,900 14 17,600 5 (45) 19,550 8.3 03/01/2023 CMBB2208 10 0.0% 397,980 14 17,600 0 (10) 22,500 1.7 26/12/2022 CMBB2210 120 -14.3% 282,580 101 17,600 0 (10) 22,500 2.0 31/03/2023 CMBB2211 200 -9.1% 210,690 254 17,600 72 (128) 27,000 4.0 31/08/2023 CMBB2213 1,170 -5.7% 17,360 168 17,600	CHPG2225	1,400	-6.0%	68,900	168	19,000	1,083	(317)	17,000	3.0	06/06/2023
CKDH2212 90 0.0% 10 80 25,800 1 (89) 42,000 8.0 10/03/2023 CKDH2213 10 0.0% 57,190 14 25,800 0 (10) 40,000 2.0 03/01/2023 CMBB2207 50 50.0% 4,900 14 17,600 5 (45) 19,550 8.3 03/01/2023 CMBB2208 10 0.0% 6,400 6 17,600 0 (10) 22,500 1.7 26/12/2022 CMBB2209 10 0.0% 397,980 14 17,600 0 (10) 24,500 2.0 03/01/2023 CMBB2210 120 -14,3% 282,580 101 17,600 72 (128) 27,000 4.0 31/03/2023 CMBB2211 200 -9.1% 210,690 254 17,600 72 (128) 27,000 4.0 31/03/2023 CMBB2212 560 9.8% 810 71 17,600 111 (449) 117,780 10.0 01/03/2023 CMBB2213 1,170 -5.7% 17,360 168 17,600 735 (435) 17,000 3.0 06/06/2023 CMSN2205 10 0.0% 790 7 94,000 0 (10) 113,150 19.9 27/12/2022 CMSN2205 10 0.0% 4,360 20 94,000 0 (10) 132,360 19.9 03/01/2023 CMSN2207 20 0.0% 4,360 20 94,000 0 (20) 128,060 9.9 09/01/2023 CMSN2209 370 8.8% 11,710 98 94,000 141 (229) 111,410 19.9 28/03/2023 CMSN2212 300 3.5% 160 80 94,000 12 (58) 111,000 8.0 13/01/2023 CMSN2212 300 3.5% 160 80 94,000 12 (58) 111,000 8.0 13/01/2023 CMSN2214 800 3.9% 4,980 168 94,000 12 (58) 111,000 10.0 02/03/2023 CMSN2214 800 3.9% 4,980 168 94,000 121 (39) 111,230 2.0 010/03/2023 CMSN2214 800 3.9% 4,980 168 94,000 871 71 100,000 10.0 02/03/2023 CMSN2214 800 3.9% 4,980 168 94,000 871 71 100,000 10.0 02/03/2023 CMSN2214 800 3.9% 4,980 168 94,000 871 71 100,000 10.0 02/03/2023 CMSN2214 800 3.9% 4,980 168 94,000 871 71 100,000 10.0 02/03/2023 CMSN2214 800 3.9% 4,980 168 94,000 871 71 100,000 10.0 02/03/2023 CMSN2214 800 3.9% 4,980 168 94,000 871 71 100,000 10.0 02/03/2023 CMSN2214 800 3.9% 4,980 168 94,000 871 71 100,000 10.0 02/03/2023 CMSN2214 800 3.9% 4,980 168 94,000 871 71 100,000 10.0 02/03/2023 CMSN2214 800 3.9% 4,980 168 94,000 871 71 100,000 10.0 02/03/2023 CMSN2214 800 3.9% 4,980 168 94,000 871 71 100,000 10.0 02/03/2023 CMSN2214 800 3.9% 4,980 168 94,000 871 71 100,000 10.0 02/03/2023 CMSN2214 800 3.9% 4,980 168 94,000 871 71 100,000 10.0 02/03/2023 CMSN2214 800 3.9% 4,980 168 94,000 101 18,180 16.0 27/12/2022 CMSC2210 100 -22.3 1% 740 80 46,500 3 89 (121) 54,000 6.0 06/06/2023 CMSC2210 100 -22.3	CKDH2209	190	-20.8%	78,210	98	25,800	15	(175)	36,340	7.3	28/03/2023
CKDH2213 10 0.0% 57,190 14 25,800 0 (10) 40,000 2.0 03/01/2023 CMBB2207 50 -50.0% 4,900 14 17,600 5 (45) 19,550 8.3 03/01/2023 CMBB2208 10 0.0% 6,400 6 17,600 0 (10) 22,500 1.7 26/12/2022 CMBB2210 10 0.0% 397,980 14 17,600 0 (10) 24,500 2.0 03/01/2023 CMBB2210 120 -14.3% 282,580 101 17,600 72 (128) 27,000 4.0 31/03/2023 CMBB2211 200 -9.1% 210,690 254 17,600 72 (128) 27,000 4.0 31/03/2023 CMBB2211 200 -9.1% 210,690 254 17,600 111 (449) 17,780 10.0 01/03/2023 CMSN2213 1,170 -5.7% 17,360 188 17	CKDH2210	10	0.0%	0	6	25,800	0	(10)	39,000	4.0	26/12/2022
CMBB2207 50 -50.0% 4,900 14 17,600 5 (45) 19,550 8.3 03/01/2023 CMBB2208 10 0.0% 6,400 6 17,600 0 (10) 22,500 1.7 26/12/2022 CMBB2209 10 0.0% 397,980 14 17,600 0 (10) 24,500 2.0 03/01/2023 CMBB2210 120 -14.3% 282,580 101 17,600 72 (128) 27,000 4.0 31/03/2023 CMBB2211 200 -9.1% 210,690 254 17,600 72 (128) 27,000 4.0 31/08/2023 CMBB2212 560 9.8% 810 71 17,600 711 (449) 17,780 10.0 010/03/2023 CMBB2215 560 9.8% 810 71 17,600 73 (435) 17,000 3.0 06/02/2023 CMSN2205 10 0.0% 5530 14 94,000	CKDH2212	90	0.0%	10	80	25,800	1	(89)	42,000	8.0	10/03/2023
CMBB2208 10 0.0% 6,400 6 17,600 0 (10) 22,500 1.7 26/12/2022 CMBB2209 10 0.0% 397,980 14 17,600 0 (10) 24,500 2.0 03/01/2023 CMBB2210 120 -14.3% 282,580 101 17,600 23 (97) 25,500 2.0 31/03/2023 CMBB2211 200 -9.1% 210,690 254 17,600 72 (128) 27,000 4.0 31/08/2023 CMBB2213 1,170 -5.7% 17,360 168 17,600 735 (435) 17,000 3.0 06/06/2023 CMSN2205 10 0.0% 790 7 94,000 0 (10) 113,150 19.9 27/12/2022 CMSN2205 10 0.0% 5,530 14 94,000 0 (10) 132,360 19.9 93/01/2023 CMSN2206 10 0.0% 5,530 14 94,000	CKDH2213	10	0.0%	57,190	14	25,800	0	(10)	40,000	2.0	03/01/2023
CMBB2209 10 0.0% 397,980 14 17,600 0 (10) 24,500 2.0 03/01/2023 CMBB2210 120 -14.3% 282,580 101 17,600 23 (97) 25,500 2.0 31/03/2023 CMBB2211 200 -9.1% 210,690 254 17,600 72 (128) 27,000 4.0 31/08/2023 CMBB2212 560 9.8% 810 71 17,600 111 (449) 17,780 10.0 01/03/2023 CMBS2213 1,170 -5.7% 17,360 188 17,600 735 (435) 17,000 3.0 06/06/2023 CMSN2205 10 0.0% 750 7 94,000 0 (10) 132,360 19.9 27/12/2022 CMSN2206 10 0.0% 5,530 14 94,000 0 (20) 128,660 9.9 09/01/2023 CMSN2206 20 0.0% 4,360 20 94,000 </td <td>CMBB2207</td> <td>50</td> <td>-50.0%</td> <td>4,900</td> <td>14</td> <td>17,600</td> <td>5</td> <td>(45)</td> <td>19,550</td> <td>8.3</td> <td>03/01/2023</td>	CMBB2207	50	-50.0%	4,900	14	17,600	5	(45)	19,550	8.3	03/01/2023
CMBB2210 120 -14.3% 282,580 101 17,600 23 (97) 25,500 2.0 31/03/2023 CMBB2211 200 -9.1% 210,690 254 17,600 72 (128) 27,000 4.0 31/08/2023 CMBB2212 560 9.8% 810 71 17,600 111 (449) 17,780 10.0 01/03/2023 CMBB2213 1,170 -5.7% 17,360 168 17,600 735 (435) 17,000 3.0 0606/2023 CMSN2205 10 0.0% 790 7 94,000 0 (10) 132,360 19.9 27/12/2022 CMSN2206 10 0.0% 5,530 14 94,000 0 (10) 132,360 19.9 93/01/2023 CMSN2207 20 0.0% 4,360 20 94,000 0 (20) 128,060 9.9 09/01/2023 CMSN2219 370 8.8% 11,710 98 94,000<	CMBB2208	10	0.0%	6,400	6	17,600	0	(10)	22,500	1.7	26/12/2022
CMBB2211 200 -9.1% 210,690 254 17,600 72 (128) 27,000 4.0 31/08/2023 CMBB2212 560 9.8% 810 71 17,600 111 (449) 17,780 10.0 01/03/2023 CMBB2213 1,170 -5.7% 17,360 168 17,600 735 (435) 17,000 3.0 06/06/2023 CMSN2205 10 0.0% 790 7 94,000 0 (10) 113,150 19.9 27/12/2022 CMSN2206 10 0.0% 5,530 14 94,000 0 (10) 132,360 19.9 20/12/2023 CMSN2207 20 0.0% 4,360 20 94,000 0 (20) 128,060 9.9 09/01/2023 CMSN2210 70 40.0% 570 24 94,000 12 (58) 116,000 8.0 13/01/2023 CMSN2213 530 0.0% 0 72 94,000	CMBB2209	10	0.0%	397,980	14	17,600	0	(10)	24,500	2.0	03/01/2023
CMBB2212 560 9.8% 810 71 17,600 111 (449) 17,780 10.0 01/03/2023 CMBB2213 1,170 -5.7% 17,360 168 17,600 735 (435) 17,000 3.0 06/06/2023 CMSN2205 10 0.0% 790 7 94,000 0 (10) 113,150 19.9 27/12/2022 CMSN2206 10 0.0% 5,530 14 94,000 0 (10) 132,360 19.9 03/01/2023 CMSN2207 20 0.0% 4,360 20 94,000 0 (20) 128,660 9.9 90/01/2023 CMSN2210 70 40.0% 570 24 94,000 12 (58) 116,000 8.0 13/01/2023 CMSN2212 300 3.5% 160 80 94,000 101 (199) 112,230 20.0 10/03/2023 CMSN2213 530 0.0% 0 72 94,000	CMBB2210	120	-14.3%	282,580	101	17,600	23	(97)	25,500	2.0	31/03/2023
CMBB2213 1,170 -5.7% 17,360 168 17,600 735 (435) 17,000 3.0 06/06/2023 CMSN2205 10 0.0% 790 7 94,000 0 (10) 113,150 19.9 27/12/2022 CMSN2206 10 0.0% 5,530 14 94,000 0 (10) 132,360 19.9 03/01/2023 CMSN2207 20 0.0% 4,360 20 94,000 0 (20) 128,060 9.9 09/01/2023 CMSN2209 370 8.8% 11,710 98 94,000 14 (229) 111,410 19.9 28/03/2023 CMSN2210 70 40.0% 570 24 94,000 12 (58) 116,000 8.0 13/01/2023 CMSN2212 300 3.5% 160 80 94,000 211 (319) 110,000 10.0 02/03/2023 CMSN2213 530 0.0% 0 72 94,000	CMBB2211	200	-9.1%	210,690	254	17,600	72	(128)	27,000	4.0	31/08/2023
CMSN2205 10 0.0% 790 7 94,000 0 (10) 113,150 19.9 27/12/2022 CMSN2206 10 0.0% 5,530 14 94,000 0 (10) 132,360 19.9 03/01/2023 CMSN2207 20 0.0% 4,360 20 94,000 0 (20) 128,060 9.9 09/01/2023 CMSN2209 370 8.8% 11,710 98 94,000 141 (229) 111,410 19.9 28/03/2023 CMSN2210 70 40.0% 570 24 94,000 12 (58) 116,000 8.0 13/01/2023 CMSN2212 300 3.5% 160 80 94,000 101 (199) 112,230 20.0 10/03/2023 CMSN2213 530 0.0% 0 72 94,000 211 (319) 110,000 10.0 02/03/2023 CMWG2214 800 3.9% 4,980 168 94,000	CMBB2212	560	9.8%	810	71	17,600	111	(449)	17,780	10.0	01/03/2023
CMSN2206 10 0.0% 5,530 14 94,000 0 (10) 132,360 19.9 03/01/2023 CMSN2207 20 0.0% 4,360 20 94,000 0 (20) 128,060 9.9 09/01/2023 CMSN2209 370 8.8% 11,710 98 94,000 141 (229) 111,410 19.9 28/03/2023 CMSN2210 70 40.0% 570 24 94,000 12 (58) 116,000 8.0 13/01/2023 CMSN2212 300 3.5% 160 80 94,000 101 (199) 112,230 20.0 10/03/2023 CMSN2213 530 0.0% 0 72 94,000 871 71 100,000 10.0 02/03/2023 CMSN2214 800 3.9% 4,980 168 94,000 871 71 100,000 10.0 06/06/2023 CMWG2206 20 0.0% 2,020 20 46,500	CMBB2213	1,170	-5.7%	17,360	168	17,600	735	(435)	17,000	3.0	06/06/2023
CMSN2207 20 0.0% 4,360 20 94,000 0 (20) 128,060 9.9 09/01/2023 CMSN2209 370 8.8% 11,710 98 94,000 141 (229) 111,410 19.9 28/03/2023 CMSN2210 70 40.0% 570 24 94,000 12 (58) 116,000 8.0 13/01/2023 CMSN2212 300 3.5% 160 80 94,000 101 (199) 112,230 20.0 10/03/2023 CMSN2213 530 0.0% 0 72 94,000 211 (319) 110,000 10.0 02/03/2023 CMSN2214 800 3.9% 4,980 168 94,000 871 71 100,000 10.0 06/06/2023 CMWG2206 20 0.0% 2,020 20 46,500 0 (20) 88,060 5.0 09/01/2023 CMWG2210 10 0.0% 20 6 46,500 <	CMSN2205	10	0.0%	790	7	94,000	0	(10)	113,150	19.9	27/12/2022
CMSN2209 370 8.8% 11,710 98 94,000 141 (229) 111,410 19.9 28/03/2023 CMSN2210 70 40.0% 570 24 94,000 12 (58) 116,000 8.0 13/01/2023 CMSN2212 300 3.5% 160 80 94,000 101 (199) 112,230 20.0 10/03/2023 CMSN2213 530 0.0% 0 72 94,000 211 (319) 110,000 10.0 02/03/2023 CMSN2214 800 3.9% 4,980 168 94,000 871 71 100,000 10.0 06/06/2023 CMWG2206 20 0.0% 2,020 20 46,500 0 (20) 88,060 5.0 09/01/2023 CMWG2208 10 0.0% 200 6 46,500 0 (10) 63,000 8.0 26/12/2022 CMWG2211 10 0.0% 10 14 46,500	CMSN2206	10	0.0%	5,530	14	94,000	0	(10)	132,360	19.9	03/01/2023
CMSN2210 70 40.0% 570 24 94,000 12 (58) 116,000 8.0 13/01/2023 CMSN2212 300 3.5% 160 80 94,000 101 (199) 112,230 20.0 10/03/2023 CMSN2213 530 0.0% 0 72 94,000 211 (319) 110,000 10.0 02/03/2023 CMSN2214 800 3.9% 4,980 168 94,000 871 71 100,000 10.0 06/06/2023 CMWG2206 20 0.0% 2,020 20 46,500 0 (20) 88,060 5.0 09/01/2023 CMWG2208 10 0.0% 200 6 46,500 0 (10) 63,000 8.0 26/12/2022 CMWG2210 100 -23.1% 740 80 46,500 18 (82) 59,000 20.0 10/03/2023 CMWG2211 10 0.0% 10 14 46,500 3 <td>CMSN2207</td> <td>20</td> <td>0.0%</td> <td>4,360</td> <td>20</td> <td>94,000</td> <td>0</td> <td>(20)</td> <td>128,060</td> <td>9.9</td> <td>09/01/2023</td>	CMSN2207	20	0.0%	4,360	20	94,000	0	(20)	128,060	9.9	09/01/2023
CMSN2212 300 3.5% 160 80 94,000 101 (199) 112,230 20.0 10/03/2023 CMSN2213 530 0.0% 0 72 94,000 211 (319) 110,000 10.0 02/03/2023 CMSN2214 800 3.9% 4,980 168 94,000 871 71 100,000 10.0 06/06/2023 CMWG2206 20 0.0% 2,020 20 46,500 0 (20) 88,060 5.0 09/01/2023 CMWG2208 10 0.0% 200 6 46,500 0 (10) 63,000 8.0 26/12/2022 CMWG2210 100 -23.1% 740 80 46,500 18 (82) 59,000 20.0 10/03/2023 CMWG2211 10 0.0% 10 14 46,500 0 (10) 75,000 10.0 03/01/2023 CMWG2212 70 -12.5% 61,070 101 46,500	CMSN2209	370	8.8%	11,710	98	94,000	141	(229)	111,410	19.9	28/03/2023
CMSN2213 530 0.0% 0 72 94,000 211 (319) 110,000 10.0 02/03/2023 CMSN2214 800 3.9% 4,980 168 94,000 871 71 100,000 10.0 06/06/2023 CMWG2206 20 0.0% 2,020 20 46,500 0 (20) 88,060 5.0 09/01/2023 CMWG2208 10 0.0% 200 6 46,500 0 (10) 63,000 8.0 26/12/2022 CMWG2210 100 -23.1% 740 80 46,500 18 (82) 59,000 20.0 10/03/2023 CMWG2211 10 0.0% 10 14 46,500 18 (82) 59,000 20.0 10/03/2023 CMWG2212 70 -12.5% 61,070 101 46,500 3 (67) 75,000 10.0 31/03/2023 CMVL2205 10 0.0% 0 7 16,300 0	CMSN2210	70	40.0%	570	24	94,000	12	(58)	116,000	8.0	13/01/2023
CMSN2214 800 3.9% 4,980 168 94,000 871 71 100,000 10.0 06/06/2023 CMWG2206 20 0.0% 2,020 20 46,500 0 (20) 88,060 5.0 09/01/2023 CMWG2208 10 0.0% 200 6 46,500 0 (10) 63,000 8.0 26/12/2022 CMWG2210 100 -23.1% 740 80 46,500 18 (82) 59,000 20.0 10/03/2023 CMWG2211 10 0.0% 10 14 46,500 0 (10) 75,000 10.0 03/01/2023 CMWG2212 70 -12.5% 61,070 101 46,500 3 (67) 75,000 10.0 31/03/2023 CMWG2213 510 -10.5% 29,640 168 46,500 389 (121) 54,000 6.0 06/06/2023 CNVL2205 10 0.0% 0 7 16,300 0<	CMSN2212	300	3.5%	160	80	94,000	101	(199)	112,230	20.0	10/03/2023
CMWG2206 20 0.0% 2,020 20 46,500 0 (20) 88,060 5.0 09/01/2023 CMWG2208 10 0.0% 200 6 46,500 0 (10) 63,000 8.0 26/12/2022 CMWG2210 100 -23.1% 740 80 46,500 18 (82) 59,000 20.0 10/03/2023 CMWG2211 10 0.0% 10 14 46,500 0 (10) 75,000 10.0 03/01/2023 CMWG2212 70 -12.5% 61,070 101 46,500 3 (67) 75,000 10.0 31/03/2023 CMWG2213 510 -10.5% 29,640 168 46,500 389 (121) 54,000 6.0 06/06/2023 CNVL2205 10 0.0% 0 7 16,300 0 (10) 81,890 16.0 27/12/2022 CNVL2206 20 0.0% 0 14 16,300 0	CMSN2213	530	0.0%	0	72	94,000	211	(319)	110,000	10.0	02/03/2023
CMWG2208 10 0.0% 200 6 46,500 0 (10) 63,000 8.0 26/12/2022 CMWG2210 100 -23.1% 740 80 46,500 18 (82) 59,000 20.0 10/03/2023 CMWG2211 10 0.0% 10 14 46,500 0 (10) 75,000 10.0 03/01/2023 CMWG2212 70 -12.5% 61,070 101 46,500 3 (67) 75,000 10.0 31/03/2023 CMWG2213 510 -10.5% 29,640 168 46,500 389 (121) 54,000 6.0 06/06/2023 CNVL2205 10 0.0% 0 7 16,300 0 (10) 81,890 16.0 27/12/2022 CNVL2206 20 0.0% 0 14 16,300 0 (20) 84,000 16.0 03/01/2023 CNVL2207 10 0.0% 7,010 98 16,300 0	CMSN2214	800	3.9%	4,980	168	94,000	871	71	100,000	10.0	06/06/2023
CMWG2210 100 -23.1% 740 80 46,500 18 (82) 59,000 20.0 10/03/2023 CMWG2211 10 0.0% 10 14 46,500 0 (10) 75,000 10.0 03/01/2023 CMWG2212 70 -12.5% 61,070 101 46,500 3 (67) 75,000 10.0 31/03/2023 CMWG2213 510 -10.5% 29,640 168 46,500 389 (121) 54,000 6.0 06/06/2023 CNVL2205 10 0.0% 0 7 16,300 0 (10) 81,890 16.0 27/12/2022 CNVL2206 20 0.0% 0 14 16,300 0 (20) 84,000 16.0 03/01/2023 CNVL2207 10 0.0% 7,010 98 16,300 0 (10) 84,000 10.0 09/01/2023 CNVL2208 100 0.0% 7,010 98 16,300 0 </td <td>CMWG2206</td> <td>20</td> <td>0.0%</td> <td>2,020</td> <td>20</td> <td>46,500</td> <td>0</td> <td>(20)</td> <td>88,060</td> <td>5.0</td> <td>09/01/2023</td>	CMWG2206	20	0.0%	2,020	20	46,500	0	(20)	88,060	5.0	09/01/2023
CMWG2211 10 0.0% 10 14 46,500 0 (10) 75,000 10.0 03/01/2023 CMWG2212 70 -12.5% 61,070 101 46,500 3 (67) 75,000 10.0 31/03/2023 CMWG2213 510 -10.5% 29,640 168 46,500 389 (121) 54,000 6.0 06/06/2023 CNVL2205 10 0.0% 0 7 16,300 0 (10) 81,890 16.0 27/12/2022 CNVL2206 20 0.0% 0 14 16,300 0 (20) 84,000 16.0 03/01/2023 CNVL2207 10 0.0% 100 20 16,300 0 (10) 84,000 10.0 09/01/2023 CNVL2208 100 0.0% 7,010 98 16,300 0 (100) 80,000 16.0 28/03/2023 CNVL2210 80 -11.1% 37,560 80 16,300 0 </td <td>CMWG2208</td> <td>10</td> <td>0.0%</td> <td>200</td> <td>6</td> <td>46,500</td> <td>0</td> <td>(10)</td> <td>63,000</td> <td>8.0</td> <td>26/12/2022</td>	CMWG2208	10	0.0%	200	6	46,500	0	(10)	63,000	8.0	26/12/2022
CMWG2212 70 -12.5% 61,070 101 46,500 3 (67) 75,000 10.0 31/03/2023 CMWG2213 510 -10.5% 29,640 168 46,500 389 (121) 54,000 6.0 06/06/2023 CNVL2205 10 0.0% 0 7 16,300 0 (10) 81,890 16.0 27/12/2022 CNVL2206 20 0.0% 0 14 16,300 0 (20) 84,000 16.0 03/01/2023 CNVL2207 10 0.0% 100 20 16,300 0 (10) 84,000 10.0 09/01/2023 CNVL2208 100 0.0% 7,010 98 16,300 0 (100) 80,000 16.0 28/03/2023 CNVL2210 80 -11.1% 37,560 80 16,300 0 (80) 88,890 16.0 10/03/2023 CPDR2204 10 0.0% 0 14 12,900 0 <td>CMWG2210</td> <td>100</td> <td>-23.1%</td> <td>740</td> <td>80</td> <td>46,500</td> <td>18</td> <td>(82)</td> <td>59,000</td> <td>20.0</td> <td>10/03/2023</td>	CMWG2210	100	-23.1%	740	80	46,500	18	(82)	59,000	20.0	10/03/2023
CMWG2213 510 -10.5% 29,640 168 46,500 389 (121) 54,000 6.0 06/06/2023 CNVL2205 10 0.0% 0 7 16,300 0 (10) 81,890 16.0 27/12/2022 CNVL2206 20 0.0% 0 14 16,300 0 (20) 84,000 16.0 03/01/2023 CNVL2207 10 0.0% 100 20 16,300 0 (10) 84,000 10.0 09/01/2023 CNVL2208 100 0.0% 7,010 98 16,300 0 (100) 80,000 16.0 28/03/2023 CNVL2210 80 -11.1% 37,560 80 16,300 0 (80) 88,890 16.0 10/03/2023 CPDR2204 10 0.0% 0 14 12,900 0 (10) 57,980 16.0 03/01/2023	CMWG2211	10	0.0%	10	14	46,500	0	(10)	75,000	10.0	03/01/2023
CNVL2205 10 0.0% 0 7 16,300 0 (10) 81,890 16.0 27/12/2022 CNVL2206 20 0.0% 0 14 16,300 0 (20) 84,000 16.0 03/01/2023 CNVL2207 10 0.0% 100 20 16,300 0 (10) 84,000 10.0 09/01/2023 CNVL2208 100 0.0% 7,010 98 16,300 0 (100) 80,000 16.0 28/03/2023 CNVL2210 80 -11.1% 37,560 80 16,300 0 (80) 88,890 16.0 10/03/2023 CPDR2204 10 0.0% 0 14 12,900 0 (10) 57,980 16.0 03/01/2023	CMWG2212	70	-12.5%	61,070	101	46,500	3	(67)	75,000	10.0	31/03/2023
CNVL2206 20 0.0% 0 14 16,300 0 (20) 84,000 16.0 03/01/2023 CNVL2207 10 0.0% 100 20 16,300 0 (10) 84,000 10.0 09/01/2023 CNVL2208 100 0.0% 7,010 98 16,300 0 (100) 80,000 16.0 28/03/2023 CNVL2210 80 -11.1% 37,560 80 16,300 0 (80) 88,890 16.0 10/03/2023 CPDR2204 10 0.0% 0 14 12,900 0 (10) 57,980 16.0 03/01/2023	CMWG2213	510	-10.5%	29,640	168	46,500	389	(121)	54,000	6.0	06/06/2023
CNVL2207 10 0.0% 100 20 16,300 0 (10) 84,000 10.0 09/01/2023 CNVL2208 100 0.0% 7,010 98 16,300 0 (100) 80,000 16.0 28/03/2023 CNVL2210 80 -11.1% 37,560 80 16,300 0 (80) 88,890 16.0 10/03/2023 CPDR2204 10 0.0% 0 14 12,900 0 (10) 57,980 16.0 03/01/2023	CNVL2205	10	0.0%	0	7	16,300	0	(10)	81,890	16.0	27/12/2022
CNVL2207 10 0.0% 100 20 16,300 0 (10) 84,000 10.0 09/01/2023 CNVL2208 100 0.0% 7,010 98 16,300 0 (100) 80,000 16.0 28/03/2023 CNVL2210 80 -11.1% 37,560 80 16,300 0 (80) 88,890 16.0 10/03/2023 CPDR2204 10 0.0% 0 14 12,900 0 (10) 57,980 16.0 03/01/2023	CNVL2206	20	0.0%	0	14	16,300	0	(20)	84,000	16.0	03/01/2023
CNVL2208 100 0.0% 7,010 98 16,300 0 (100) 80,000 16.0 28/03/2023 CNVL2210 80 -11.1% 37,560 80 16,300 0 (80) 88,890 16.0 10/03/2023 CPDR2204 10 0.0% 0 14 12,900 0 (10) 57,980 16.0 03/01/2023	CNVL2207	10	0.0%	100	20	16,300				10.0	09/01/2023
CNVL2210 80 -11.1% 37,560 80 16,300 0 (80) 88,890 16.0 10/03/2023 CPDR2204 10 0.0% 0 14 12,900 0 (10) 57,980 16.0 03/01/2023	CNVL2208	100	0.0%	7,010	98	16,300				16.0	28/03/2023
CPDR2204 10 0.0% 0 14 12,900 0 (10) 57,980 16.0 03/01/2023	CNVL2210	80	-11.1%	37,560	80	16,300			88,890	16.0	10/03/2023
	CPDR2204	10	0.0%		14	12,900				16.0	03/01/2023
	CPDR2205	100	0.0%	30,530	98	12,900				16.0	28/03/2023

CPDR2206	90	-25.0%	19,040	71	12,900	0	(90)	51,890	10.0	01/03/2023
CPDR2200 CPNJ2203	190	-24.0%	9,760	14	110,500	179	(11)	108,580	24.7	03/01/2023
CPNJ2204	60	-14.3%	1,000	20	110,500	1	(59)	141,160	9.9	09/01/2023
CPNJ2205	80	14.3%	5,020	24	110,500	60	(20)	128,000	6.0	13/01/2023
CPOW2204	200	-9.1%	22,970	98	10,700	58	(142)	13,980	5.0	28/03/2023
CPOW2205	70	-12.5%	8,620	24	10,700	15	(55)	13,900	1.0	13/01/2023
CPOW2208	120	-25.0%	3,640	80	10,700	26	(94)	15,220	4.0	10/03/2023
CPOW2209	160	-15.8%	2,240	111	10,700	31	(129)	16,330	4.0	10/03/2023
CPOW2209 CPOW2210	790	-3.7%	·	168	•	804	14	·	1.0	06/06/2023
CSTB2211	20	-50.0%	11,630 53,680	7	10,700	31	11	13,000 23,330	8.0	27/12/2022
			·		22,450			·		
CSTB2213	110	-8.3%	65,220 55,430	14	22,450	25	(85)	24,440	8.0	03/01/2023
CSTB2214	420	-32.3%	55,430	20	22,450	374	(46)	23,000	2.0	09/01/2023
CSTB2215	760	-5.0%	111,070	98	22,450	475	(285)	22,220	5.0	28/03/2023
CSTB2217	20	-50.0%	86,660	14	22,450	24	4	26,000	2.0	03/01/2023
CSTB2218	300	-3.2%	220,290	101	22,450	324	24	28,000	2.0	31/03/2023
CSTB2220	620	-21.5%	1,680	72	22,450	563	(57)	24,500	2.0	02/03/2023
CSTB2222	1,190	2.6%	40,130	71	22,450	797	(393)	20,220	4.0	01/03/2023
CSTB2223	910	-8.1%	58,750	71	22,450	657	(253)	21,110	4.0	01/03/2023
CTCB2207	20	-33.3%	4,400	24	27,700	0	(20)	43,000	3.0	13/01/2023
CTCB2208	10	0.0%	0	6	27,700	0	(10)	40,000	2.0	26/12/2022
CTCB2209	10	0.0%	2,990	6	27,700	0	(10)	34,000	3.0	26/12/2022
CTCB2210	10	0.0%	310	14	27,700	0	(10)	40,000	2.0	03/01/2023
CTCB2211	120	-7.7%	4,970	101	27,700	6	(114)	42,000	4.0	31/03/2023
CTCB2212	270	-10.0%	41,490	254	27,700	64	(206)	44,000	4.0	31/08/2023
CTCB2213	170	0.0%	0	72	27,700	9	(161)	38,000	4.0	02/03/2023
CTCB2214	1,520	-6.8%	25,760	168	27,700	1,052	(468)	27,000	3.0	06/06/2023
CTPB2204	460	-4.2%	1,910	98	22,000	130	(330)	23,890	10.0	28/03/2023
CTPB2206	10	-50.0%	47,960	14	22,000	1	(9)	28,000	2.0	03/01/2023
CVHM2209	30	0.0%	0	7	48,200	0	(30)	69,980	15.5	27/12/2022
CVHM2210	10	0.0%	1,200	14	48,200	0	(10)	80,000	16.0	03/01/2023
CVHM2211	130	-23.5%	47,270	98	48,200	3	(127)	65,000	16.0	28/03/2023
CVHM2213	140	-12.5%	79,590	80	48,200	2	(138)	63,980	16.0	10/03/2023
CVHM2214	20	-50.0%	97,800	14	48,200	0	(20)	60,000	4.0	03/01/2023
CVHM2215	230	-8.0%	97,640	101	48,200	39	(191)	60,000	6.0	31/03/2023
CVHM2216	490	0.0%	37,340	254	48,200	128	(362)	62,000	8.0	31/08/2023
CVHM2217	410	-21.2%	7,440	71	48,200	104	(306)	52,000	10.0	01/03/2023
CVHM2218	670	-11.8%	44,630	168	48,200	297	(373)	54,000	6.0	06/06/2023
CVJC2203	10	0.0%	0	7	111,300	0	(10)	131,130	20.0	27/12/2022
CVJC2204	270	0.0%	8,690	98	111,300	42	(228)	133,980	20.0	28/03/2023
CVJC2206	230	-4.2%	22,960	80	111,300	31	(199)	133,000	20.0	10/03/2023
CVNM2207	1,000	8.7%	33,670	98	78,700	746	(254)	68,670	15.5	28/03/2023
CVNM2209	620	8.8%	17,500	80	78,700	322	(298)	76,890	16.0	10/03/2023
CVNM2210	2,070	7.3%	4,790	72	78,700	1,506	(564)	73,000	5.0	02/03/2023
CVNM2211	2,560	0.4%	6,180	168	78,700	2,221	(339)	68,000	6.0	06/06/2023
CVPB2207	80	-20.0%	12,490	24	17,300	2	(78)	21,980	1.3	13/01/2023
CVPB2210	20	-50.0%	75,090	14	17,300	0	(20)	22,310	1.3	03/01/2023
CVPB2211	280	-6.7%	122,730	101	17,300	85	(195)	23,310	1.3	31/03/2023
CVPB2212	380	0.0%	98,200	254	17,300	166	(214)	24,640	2.7	31/08/2023
CVPB2213	790	-14.1%	12,250	72	17,300	212	(578)	20,320	1.3	02/03/2023
CVRE2209	30	-25.0%	530	7	25,750	0	(30)	30,890	8.0	27/12/2022
CVRE2211	320	-30.4%	1,950	98	25,750	135	(185)	28,890	8.0	28/03/2023
CVRE2212	220	-12.0%	5,380	24	25,750	42	(178)	30,000	2.0	13/01/2023
CVRE2213	290	-27.5%	350	80	25,750	68	(222)	32,000	5.0	10/03/2023
CVRE2214	80	-57.9%	154,250	14	25,750	29	(51)	29,000	2.0	03/01/2023
CVRE2215	620	-26.2%	17,480	101	25,750	422	(198)	30,000	2.0	31/03/2023
CVRE2216	700	-13.6%	27,580	254	25,750	472	(228)	31,000	4.0	31/08/2023
CVRE2210	1,390	-29.1%	1,100	72	25,750	594	(796)	27,500	2.0	02/03/2023
CVRE2217	500	-24.2%	46,070	71	25,750	210	(290)	27,890	5.0	01/03/2023
CVRE2210	670	-19.3%	11,940	168	25,750	581	(89)	29,000	3.0	06/06/2023
OVINEZZIS	010	13.3/0	11,340	100	,		, ,		ان.ن e and payment m	

LIST OF CODES ANALYZED

Ticker	Exchange	Market price	Reasonable price *	Report date	2022F EAT (bil. VND)	PE forward	PB forward
VCB	HOSE	79,000	111,681	19/12/2022	32,660	16.5	3.0
BID	HOSE	38,500	53,363	19/12/2022	19,032	14.1	2.2
CTG	HOSE	28,000	43,440	19/12/2022	17,382	12.0	1.7
<u>TCB</u>	HOSE	27,700	49,353	19/12/2022	24,518	7.0	1.2
MBB	HOSE	17,600	33,800	19/12/2022	24,005	6.4	1.5
<u>ACB</u>	HOSE	22,550	35,562	19/12/2022	15,757	7.6	1.4
<u>VPB</u>	HOSE	17,300	29,888	19/12/2022	24,988	8.0	1.6
<u>HDB</u>	HOSE	16,650	24,877	19/12/2022	9,995	5.0	1.0
<u>TPB</u>	HOSE	22,000	31,500	19/12/2022	5,941	8.4	1.3
<u>OCB</u>	HOSE	15,700	25,700	19/12/2022	4,178	8.5	1.0
<u>VIB</u>	HOSE	19,700	36,900	19/12/2022	9,762	8.0	1.8
<u>LPB</u>	HOSE	12,450	23,500	19/12/2022	4,833	8.4	1.4
MSB	HOSE	12,550	18,000	19/12/2022	4,874	7.4	1.1
<u>SHB</u>	HOSE	10,550	22,500	19/12/2022	10,196	6.8	1.2
PVI	HNX	45,700	47,002	19/12/2022	996	13.8	1.3
<u>BMI</u>	HOSE	21,900	25,190	19/12/2022	427	9.0	1.0
BVH	HOSE	48,000	70,900	19/12/2022	2,967	17.7	2.3
ANV	HOSE	24,500	30,100	19/12/2022	320	12.0	1.3
MPC	UPCOM	17,184	27,219	19/12/2022	572	9.5	0.9
<u>VHC</u>	HOSE	70,400	69,000	19/12/2022	1,510	8.4	1.5
FMC	HOSE	33,800	37,300	19/12/2022	266	9.2	1.1
POW	HOSE	10,700	13,800	19/12/2022	2,847	12.7	1.0
NT2	HOSE	26,750	31,200	19/12/2022	957	10.1	2.0
GEG	HOSE	13,000	24,500	19/12/2022	449	25.5	2.0
<u>VHM</u>	HOSE	48,200	82,000	19/12/2022	35,578	10.0	2.3
NLG	HOSE	30,700	38,400	19/12/2022	1,368	9.7	1.4
KDH	HOSE	25,800	36,500	19/12/2022	1,363	18.1	1.9
<u>VRE</u>	HOSE	25,750	40,720	19/12/2022	3,461	26.7	2.7
SZC	HOSE	28,100	42,700	19/12/2022	585	7.5	2.6
GVR	HOSE	14,300	29,755	19/12/2022	5,521	27.8	2.1
LHG	HOSE	21,000	42,250	19/12/2022	653	3.5	1.2
MWG	HOSE	46,500	61,000	19/12/2022	4,891	27.2	3.8
FRT	HOSE	72,000	126,900	19/12/2022	726	35.9	7.2
<u>VNM</u>	HOSE	78,700	84,300	19/12/2022	10,876	18.2	4.9
SAB	HOSE	173,000	175,400	19/12/2022	5,559	19.2	4.5
GAS	HOSE	104,800	113,400	19/12/2022	18,771	11.6	3.1
PLX	HOSE	29,350	48,500	19/12/2022	2,439	29.6	2.4
BSR	UPCOM	13,756	24,900	19/12/2022	7,375	10.4	1.4
PVT	HOSE	21,200	26,900	19/12/2022	831	14.1	1.2
TRA	HOSE	90,500	117,400	19/12/2022	349	13.9	2.8
DHG	HOSE	85,400	106,300	19/12/2022	981	14.2	3.0
<u>IMP</u>	HOSE	63,000	60,400	19/12/2022	306	13.2	1.9
TCM	HOSE	53,500	55,200	19/12/2022	253	16.6	2.6
STK	HOSE	26,000	45,800	19/12/2022	239	13.5	1.8
			,				

Source: PHS *Reasonable price hasn't been adjusted with operated rights after reporting date



Analyst Certification

The report is made by Pham Quang Chuong, analyst – Phu Hung Fund Management Joint Stock Company. Each research analyst(s), strategist(s) or research associate(s) responsible for the preparation and content of all or any identified portion of this research report hereby certifies that, with respect to each issuer or security or any identified portion of the report with respect to each issuer or security that the research analyst, strategist or research associate covers in this research report, all of the views expressed by that research analyst, strategist or research associate in this research report accurately reflect their personal views about those issuer(s) or securities. Each research analyst(s), strategist(s) or research associate(s) also certify that no part of their compensation was, is, or will be, directly or indirectly, related to the specific recommendation(s) or view(s) expressed by that research analyst, strategist or research associate in this research report.

Ratings Definition

Buy = higher than domestic market by over 10%
Hold = similar to domestic market at the rate of +10% ~ -10%
Sell = lower than domestic market by below 10%
No rating = the code is not rated in Phu Hung or not yet listed
The performance is determined by total recollection in 12 months (including dividend).

Analyst Certification

This information has been compiled from sources we believe to be reliable, but we do not hold ourselves responsible for its completeness or accuracy. It is not an offer to sell or solicitation of an offer to buy any securities. Phu Hung Securities and its affiliates and their officers and employees may or may not have a position in or with respect to the securities mentioned herein. Phu Hung Securities (or one of its affiliates) may from time to time perform investment banking or other services or solicit investment banking or other business for any company mentioned in this report. All opinions and estimates included in this report constitute our judgment as of this date and are subject to change without notice.

© Phu Hung Fund Management Joint Stock Company 21st Floor, Phu My Hung Building, 08 Hoang Van Thai St, Tan Phu Ward. District 7, HCM. Phone: (84-28) 5413 7991

Web: www.phfm.vn